Appendix LL - UEA Presentation



## **Emerald Consultancy**

Rob Bloomer Elizabeth Hine

Paul Irwin Finley Chen Jessie Qiong-Mou Lauren Fitzgerald Oriana Menabue Miten Furia William De Salvo Tim Shayes



#### **Overview**

- The Project Brief
- The Consultancy Process
- Survey Findings
- Analysis Of Findings
- Suggestions/Solutions
- Conclusions





#### The Project Brief

Numerous issues related to car parking in and around town:

- No parking enforcement in town or charges, leading to 'bay blocking'
- Safety issues at railway station
- Commuters parking in town all day
- Growing town leading to more congestion and overcapacity parking in council car parks
- Central one way system
- Largest car park used for market
- Retailer staff banned from parking on site



#### The Project Brief

- Design a suitable questionnaire
- Undertake field research in Attleborough
- Sampled a cross section of the population in the:
  - Town centre
  - Railway station
  - Sainsbury's
- Provide a final analytical report of findings



#### The Consultancy Process

- Researched Attleborough and similar towns
- Designed a pilot questionnaire which was further modified prior to the main survey
- Attended Breckland District Council meetings to gain further insights into the issues
- Undertook survey field research in Attleborough over a two week period at all points of the day (from 6:45am - 7:00pm)
- Coded over 900 questionnaires question by question and inputted into SPSS





#### The Consultancy Process

- Analysed the data against all possible variables to identify key trends
- Gathered research from the media and District/Town Council publications to support our analysis and suggestions
- Researched towns of a similar size in the local area and nationwide to identify feasible solutions that were proven to work
- Identified possible suggestions/solutions based on the data obtained and our further research





# Survey Findings





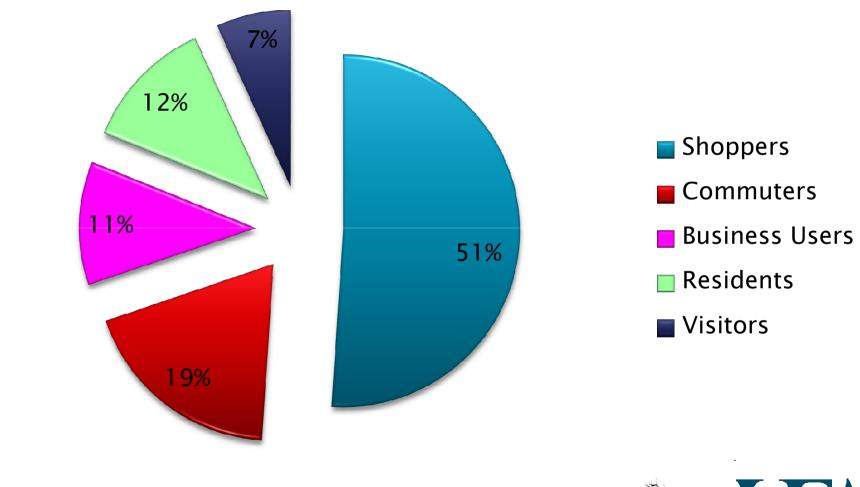
### **Survey Findings**

- Why do people travel?
- Where do people travel from?
- How do people travel?
- How long do people stay?
- When do people travel?
- Where do people park?





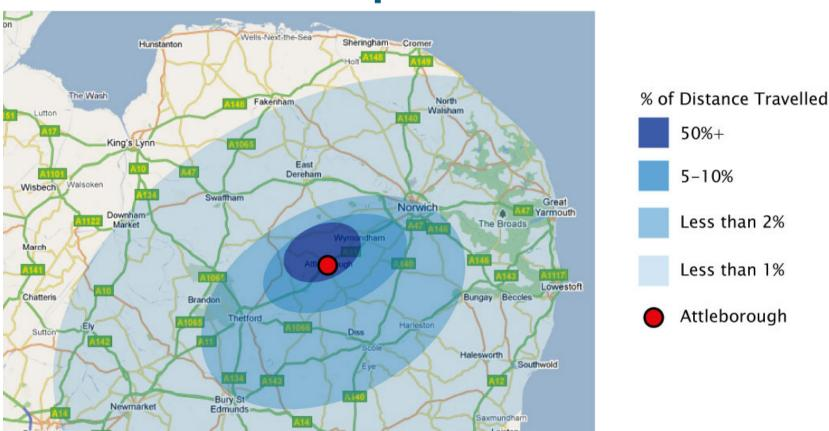
#### Why Do People Travel?







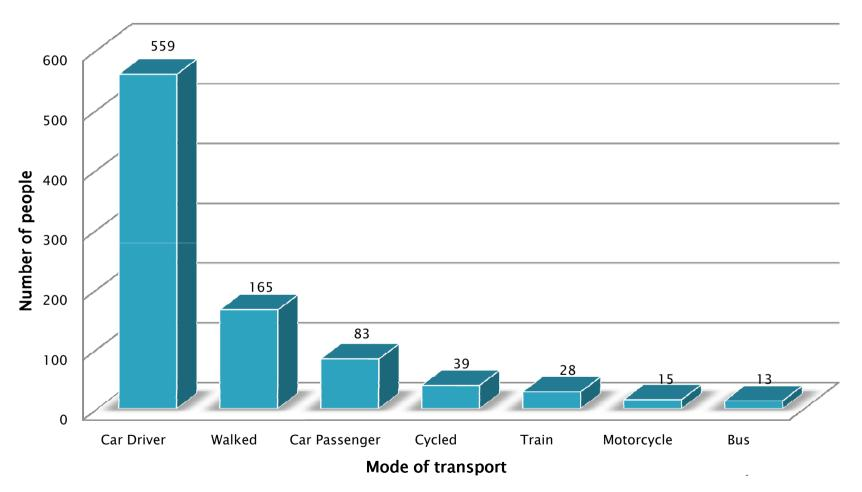
#### Where Do People Travel From?



39% of people live in a rural hamlet/village, 56% live in a town, 4% live in a city

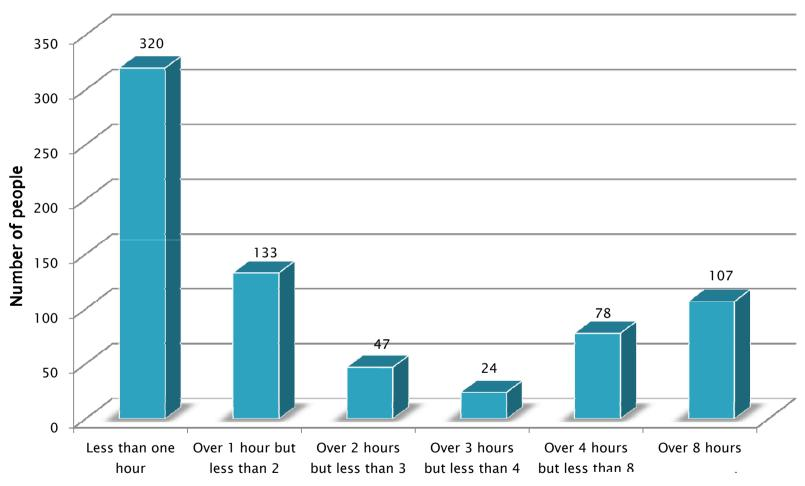


#### How Do People Travel?





#### How Long Do People Stay?



Length of stay





### When Do People Travel?

